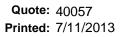


Quote Prepared For WEHR-#0170	Prepared By 000001 Featherlite Luxury Coaches		
	4441 Orange Boulevard Bus. (407) 323-1120 (Exit 52 / I-4) 800 (888) 826-8273 Sanford, FL 32771 Fax 1-407-330-0003		
	Email www.featherliteinc.com		
Sales Person John Hunckler			
Thank-you for your business.	Entered01/31/2005ShipVIARevised08/31/2005FOFeatherlite Inc.Est.CompTermsQuote Valid for30Days		
Email Address			

Item No.	Item Description	Qty	Price Each ItemTota
H345-TRIPL	COACH	1	1,864,302.00 1,864,302.0
Part No.	Part Description	Qty U/M A	Price Per Extended
H345-TRIPL	H3-45 - TRIPLE SLIDE THIS COACH HAS VANTARE PROPRIETARY SUPER SLIDE OUT SYSTEM, (SALON IS 165 INCHES STATE ROOM IS 132 INCHES)	1 EA	
	CHASSIS/SHELL		
HX1	SERIES 60 DDEC 515HP WITH WORLD 6 SPEED TRANSMISSION (5 YEAR WARRANTY)	1 EA	
HX2	ABS DISC BRAKES	1 EA	
HX3	FULL RIDE AIR SUSPENSION AND LEVELING	1 EA	
HX5	270 AMP / 24- VOLT ALTERNATOR FOR HOUSE BATTERIES, AND 140 AMP / 24-VOLT ALTERNATOR FOR CHASSIS BATTERIES (N/A WITH BUS AIR OPTION)	1 EA	
HX6	4:56 REAR END RATIO	1 EA	
H7	WINDOWS: FLOOR PLAN DEPENDANT	1 EA	
HX9	STANDARD 4-COLOR EXTERIOR PAINT & SUPER CLEAR COAT	1 EA	
HX10	FOG LIGHTS / DOCKING LIGHTS / CORNERING LIGHTS	1 EA	
HX11	COLOR COORDINATED RAMCO MIRRORS, HEATED WITH REMOTE CONTROL AND WIDE VIEW UPPER MIRROR	2 EA	
HX12	DRIVER ISRI SEAT, FULL ELECTRIC CONTROLS WITH AIR SUSPENSION	1 EA	
HX13	TURBO BOOST PRESSURE GAUGE	1 EA	
HX14	PERRY ENGINE COOLANT FILTERS	1 EA	
HX15	PREVOST ELECTRONIC CONTROLS	1 EA	
HX16	CRUISE CONTROL	1 EA	
HX17	INTERMITTENT WINDSHIELD WIPERS	1 EA	





HX18	RACOR FUEL FILTER / SEPARATOR WITH SENSOR	1 EA
HX19	RETARDER TRANSMISSION BRAKE	1 EA
HX20	POLISHED ALUMINUM WHEELS (8), INCLUDING INNER DRIVE WHEEL	1 EA
H21	AUTOMATIC BRAKE SLACK ADJUSTERS	1 EA
HX21	SPARE PARTS KIT	1 EA
H22	ENGINE BELT TIGHTENER - AIR	1 EA
H23	CENTRAL ELECTRICAL LOCK SYSTEM, ENTRANCE DOOR AND BAY LOCKS	1 EA
HX25	COLD WEATHER ENGINE BLOCK HEATERS (TWO) : 110 VOLT AND AQUA HOT SYSTEM	1 EA
HX26	ADDITIONAL INSULATION ADDED TO CEILING & WALLS	1 EA
HX27	ADDITIONAL INSULATION BETWEEN ENGINE AND DECK	1 EA
HX28	EXTRUDED ALUMINUM SUB FRAME IN CEILING	1 EA
H28	INDEPENDENT FRONT SUSPENSION, WITH VARIABLE ASSIST STEERING	1 EA
	EXTERIORS FEATURES	
HX90094	AWNING SHROUD (FRONT OF PASSENGER SIDE ELECTRIC AWNING)	1 EA
HX90128	NOSE GUARD, CLEAR VINYL (THIN CLEAR 3M FILM)	1 EA
HX90131	SATELLITE MOUNTED AT REAR OF COACH	1 EA
HX90142	STAINLESS STEEL EXHAUST EXTENSION	1 EA
HX90150A	STAINLESS STEEL PREVOST LETTERS, FRONT AREA UNDER WINDSHIELD	1 ST
HX90161	WINDOW TINT- HEAT REFLECTIVE LIMO TINT ON ALL WINDOWS EXCEPT DRIVER SIDE AND ENTRANCE DOOR WINDOWS (WHICH GET LIGHTER TINT)	1 EA
HXINT	VIDEO INTERCOM CAMERA AND DOORBELL	1 EA
HX29	COLOR BACK-UP CAMERA WITH DASH CONTROL PAD, ADJUSTABLE 180 DEGREE VIEW	1 EA
H31	FOUR AIR HORNS, ROOF MOUNTED AND ELECTRIC HORN FOR CITY USE	1 EA
HX32	ANTENNA PACKAGE: TV, CB, AM/FM, AND CELL PHONE	1 EA
HX33	POLISHED ALUMINUM WHEELS WITH CHROME HUB CAPS AND CHROME LUG NUT COVERS	1 EA
H34	POLISHED STAINLESS STEEL RUB RAILS	1 EA
H35	STAINLESS STEEL TRIM ON SIDE MARKER LIGHTS	1 EA
HX36	CURB LIGHTS - MOUNTED IN RUB RAIL	3 EA
H39	FULL SET AWNINGS - TWO ELECTRIC AWNINGS ON PATIO SIDE WITH REMOTE CONTROL AND WIND SENSOR, PLUS MANUAL SLIDE OUT ROOM AWNINGS	1 EA
HX40	TRAILER HITCH (20,000 LB) WITH ELECTRIC TOW HARNESS, EUROPEAN AND AMERICAN - COACH IS PRE WIRED FOR TRAILER CAMERA - 110 VOLT 20 AMP (TRAILER) OUTLET IN ENGINE COMPARTMENT	1 EA

1 EA

H4U			1
H43	KEYLESS ENTRY WITH TWO REMOTES	1 EA	7
	UNDERBAY FEATURES		
HX90113	LADDER, TELESCOPING (INCLUDES WALL MOUNT)	1 EA	١
HX41	FULL BAY FINISH AND CLOSE OUT PANELS IN STORAGE BAYS	1 EA	۲
HX42	ELECTRIC BAY DOOR LOCKS	1 EA	١
HX44	ELECTRIC HEATER (110-VOLT) IN BAY TWO	1 EA	١
HX45	FIRE EXTINGUISHERS (2) - BAY & ENTRANCE DOOR	1 EA	١
HX46	LAND- LINE HOOK-UPS (TELEPHONE & CABLE TV) CAT 5 PHONE LINE.	1 EA	٢
HX47	AUXILIARY AIR COMPRESSOR (110 VOLT) WITH MOISTURE SEPARATOR	1 EA	ł
HX48	3 DRAWER TOOL BOX, HYDRAULIC JACK AND EMERGENCY SAFETY MARKERS	1 EA	ł
HX50	BAY LIGHTS	1 EA	١
HX51	FOUR ZIP-DEE LAWN CHAIRS WITH VANTARE LOGO	1 EA	١
HX52	ZIP DEE LAWN CHAIR STORAGE	1 EA	١
HX53	PLUMBING AND ELECTRICAL PANELS COVERED WITH LAMINATE IN BAYS	1 EA	ł
HX54	110 VOLT ELECTRIC HEATERS (2) & AQUA HOT HEATING IN PLUMBING BAY	1 EA	ł
HX55	110 VOLT AC OUTLETS IN BAYS	1 EA	١
HX56	PAPER TOWEL HOLDER & SOAP DISPENSER (PLUMBING BAY)	1 EA	1
HX57	SANITARY HOSE AND STORAGE TUBE	1 EA	١
HX58	TWO SERVICE AIR CONNECTIONS (DRIVER AND CURB SIDE) WITH 25' SERVICE HOSE AND CHUCK	1 EA	ł
HX59	FRESH WATER HOSE BIBS DRIVER AND CURB SIDES	1 EA	١
HX61	ELECTRIC CONTROL PANEL WITH SWITCHES IN PLUMBING BAY: GENERATOR CONTROLS, DUMP VALVES, EXTERIOR LIGHTS, WATER PUMP AND FRESH WATER FILL	1 EA	ł
	ELECTRICAL SYSTEMS		
HX81	CONTROL SWITCHES FOR REMOTE CONTROLLED 110-VOLT AC BREAKERS IN BAY, WITH SEQUENTIAL RESET UPON LOSS OF POWER (NO SURGING)	1 EA	ł
HX90057	VANTARE PROPRIETARY CONTROL SYSTEM (VCS) - REMOTE CONTROL SYSTEM FOR AUDIO VIDEO COMPONENTS, LIGHT AND SHADE MASTER SWITCHES, WITH TWO TOUCH SCREEN REMOTES	1 EA	ł
HX90100	BUDDY PLUG (ON GENERATOR) - 50 AMP, FOUR PRONG	1 EA	١
HXOUT	20 AMP (TRAILER) OUTLET IN ENGINE COMPARTMENT	1 EA	٩
HX62	17.5KW DIESEL GENERATOR - TURBO CHARGED (REAR EXHAUST)	1 EA	۲

EATHERLITE.

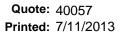
H40

FEATHERLITE

MICHELIN TIRES



HX63	GENERATOR HUSH BOX (MARINE INSULATION, MIRROR STAINLESS STEEL DOORS)	1	EA
HX64	GENERATOR AUTO START	1	EA
HX65	TWO TRACE 4000 SINE WAVE INVERTERS WITH EMERGENCY BY-PASS SWITCHES (FOR CONTINUITY OF POWER)	1	EA
HX66	INVERTER OUTPUT EMERGENCY DISCONNECT	1	EA
HX67	EIGHT DEEP CYCLE AGM BATTERIES (UNIQUE BUSS BAR SYSTEM FOR CONNECTIONS WITH 24 VDC TO 12 VDC EQUALIZER)	1	EA
HX68	BATTERY PARALLELING SYSTEM WITH SWITCH AT DASH (ENGINE BOOST) AND GENERATOR, STARTER BATTERY SOURCE SELECTOR SWITCH	1	EA
HX69	ELECTRIC EXTEND/RETRACT SHORE POWER CORD MOTOR WITH REMOTE CONTROL (50 AMP CAPACITY WITH 30 AMP ADAPTER)	1	EA
HX70	MAIN 110 VOLT AC BREAKER PANEL & 12 VOLT DC RELAY PANEL CENTRALLY LOCATED IN BAY ONE LEFT	1	EA
HX71	REVERSE POLARITY & OVERCURRENT PROTECTION FOR SHORE POWER	1	EA
HX72	THERMOSTATICALLY CONTROLLED VENT FAN WITH RAIN SENSOR (ONE FOR SHOWER AND ONE FOR PRIVATE TOILET ROOM)	1	EA
HX73	PHONE SYSTEM - BUILDING STYLE PHONE SYSTEM MATRIX FOR EASE OF UPGRADING. SHORE CONNECTION, CAT 5 WIRE	1	EA
HX74	BI-COLOR / LOW VOLT LIGHT SWITCHES	1	EA
HX75	LIGHT MASTER AND SHADE MASTER SWITCHES	1	EA
HX76	110 VOLT AC OUTLETS THROUGHOUT LIVING QUARTERS AND BAYS	1	EA
HX77	110 VOLT AC & 12 VOLT DC HOUSE LIGHTING	1	EA
HX78	VANITY LIGHTING	1	EA
HX79	MARINE GRADE COPPER STRANDED 110 VOLT WIRE	1	EA
HX80	ALL WIRING CODED, HARNESSED AND DIAGRAMED	1	EA
H81	VANTARE LOAD MANAGEMENT SYSTEM - AUTOMATICALLY REDUCES LOADS UPON LOSS OF SHORE POWER AND/OR GENERATOR TO MAINTAIN CONTINUITY OF POWER, WITH MANUAL DEFEAT SWITCH AT MDP	1	EA
HX83	CHASSIS BATTERY EQUALIZER AND FULLY AUTOMATIC BATTERY CHARGER	1	EA
	PLUMBING SYSTEM		
HX82	GRAY, BLACK AND FRESH WATER TANK LEVEL LED INDICATORS AT MAIN DISTRIBUTION PANEL (MDP), AND AT PLUMBING BAY	1	EA
HX90157	TANK GAUGES IN PLUMBING BAY. BLACK, GRAY AND FRESH WATER TANK LEVEL INDICATION AT DUMP STATION	1	EA



1 EA



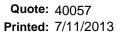
HX84

	WITTING BRANCH CONNECTIONS	
H85	POLYETHELYENE FRESH WATER TANK (170 GAL)	1 EA
H86	POLYETHELYENE BLACK WATER TANK (81 GAL)	1 EA
H87	POLYETHELYENE GRAY WATER TANK (81 GAL)	1 EA
HX88	PRE-FILTERED FRESH WATER	1 EA
HX89	ADDITIONAL FILTER FOR ICE MAKER AND INSTA HOT	1 EA
HX90	FILTERED FRESH WATER INLET (CURB SIDE) WITH AUTO FILL SHUTOFF	1 EA
HX91	FILTERED FRESH WATER FILL (DRIVER SIDE) WITH 25' HOSE AND ELECTRIC REEL WITH REMOTE; AUTO FILL SHUTOFF (MDP (GALLEY) AND PLUMBING BAY SWITCHES)	1 EA
HX92	GRAVITY FRESH WATER FILL DRIVER SIDE	1 EA
HX93	HOT AND COLD WATER IN PLUMBING BAY, WITH SHOWER WAND	1 EA
HX94	MANUAL LOW-POINT DRAIN FOR FRESH WATER PIPING	1 EA
HX95	FRESH WATER TANK DRAIN	1 EA
HX96	BLACK & GRAY TANK FLUSH SYSTEM	1 EA
H97	BLACK AND GRAY TANK ELECTRIC DUMP VALVES	1 EA
HX98	HIGH CAPACITY VARIABLE SPEED 110-VOLT, FRESH WATER PUMP WITH ELECTRONIC CONTROLS	1 EA
	COOLING AND HEATING	
H101	FOUR REVERSE HEAT PUMP 16000 BTU CRUISAIR UNITS WITH SMX CONTROLLERS	1 EA
HX101	AQUA HOT SYSTEM FOR HYDRONIC HEAT, DOMESTIC HOT WATER, AND ENGINE PREHEATING	1 EA
HX102	AQUA HOT HEATERS IN LIVING QUARTERS AND BAYS	1 EA
HX103	ELECTRIC HEATERS IN TOE-KICKS IN LIVING QUARTERS	1 EA
HX104	ELECTRIC HEAT IN PLUMBING BAY	1 EA
HX105	DRIVER'S AIR CONDITIONING & HEAT (AT DASH AREA ONLY)	1 EA
	HELM AND ENTRY	
HRADIO	PIONEER DASH SYSTEM: GPS NAVIGATION; LCD MONITOR; AM/FM/XM SATELLITE RADIO; 8 DISC CD PLAYER; DVD PLAYER; VIDEO INPUT FROM SALON	1 EA
HX90071	CB (COBRA 29 UNIT)	1 EA
HX90099	TRAILER BRAKE CONTROLLER (ELECTRIC)	1 EA
HX90250	HEATED DRIVER AND PASSENGER SEATS (LOW AND HIGH SETTINGS)	1 EA
HX90251	VIBRATION UNIT IN DRIVER AND PASSENGER SEATS	1 EA
HX106	ELECTRIC PRIVACY SHADES (FRONT WINDSHIELDS, ENTRANCE DOOR AND DRIVER SIDE WINDOWS)	1 EA

INDIVIDUALLY VALVED DEDICATED FRESH WATER LINES

WITH NO BRANCH CONNECTIONS

HX106ELECTRIC FRIVACT SHADES (FROM WINDShields,
ENTRANCE DOOR AND DRIVER SIDE WINDOWS)1 EAHX107CUSTOM LEATHER COVERED DRIVER ISRI SEAT (FULL
ELECTRIC CONTROLS WITH AIR SUSPENSION)1 EA





28 INCH WIDE LEATHER CO-PILOT SEAT WITH SIX FUNCTION ELECTRIC CONTROLS MATCHING CUSTOM LEATHER STEERING WHEEL COVER DRIVER CONSOLE 110 VOLT AC OUTLET AND 12 VOLT DC OUTLET DESIGNER GRAB/HAND RAILS AT ENTRANCE RECESSED STEP WELL LIGHTING SECURITY SYSTEM	1 1 1 1	EA EA EA EA EA
DRIVER CONSOLE 110 VOLT AC OUTLET AND 12 VOLT DC OUTLET DESIGNER GRAB/HAND RAILS AT ENTRANCE RECESSED STEP WELL LIGHTING	1 1 1 1	EA EA
110 VOLT AC OUTLET AND 12 VOLT DC OUTLET DESIGNER GRAB/HAND RAILS AT ENTRANCE RECESSED STEP WELL LIGHTING	1 1 1	EA
DESIGNER GRAB/HAND RAILS AT ENTRANCE RECESSED STEP WELL LIGHTING	1 1	
RECESSED STEP WELL LIGHTING	1	EA
SECURITY SYSTEM		EA
	1	EA
OUTSIDE TEMPERATURE READ OUT	1	EA
CLOSED CIRCUIT REARVIEW CAMERA SYSTEM WITH 10.4" LCD COLOR MONITOR (CAMERA IS CONTROLLED FROM DASH, 180 DEGREE OF MOVEMENT)	1	EA
RADAR/LASER DETECTOR (FRONT LOOKING)	1	EA
PREVOST MESSAGE CENTER DISPLAY WITH DDEC V INTERFACE	1	EA
VANTARE AUTO-LEVELING WITH PREVOST LEVEL-LO LEVELING SYSTEM	1	EA
ENGINE BATTERY DISCONNECT SWITCH AT DASH AND REAR BATTERY COMPARTMENT	1	EA
GENERATOR START/STOP CONTROLS	1	EA
ANTENNA & SHORE CORD WARNING LIGHT	1	EA
SHADE MASTER CONTROL SWITCH	1	EA
BAY DOOR LOCK/UNLOCK AT STEPS AND DASH	1	EA
MAP STORAGE & DRINK HOLDER NEXT TO PASSENGER SEAT	1	EA
CUSTOM BURL WOOD DASH	1	EA
PADDED,COLOR COORDINATED DASH WITH BURLWOOD TRIM	1	EA
COLOR COORDINATED, CUSTOM DESIGNED ENTRY DOOR	1	EA
GRANITE/MARBLE FLOOR ENTRY STEPS WITH BRASS OR ALUMINUM NON SKID INLAY TREAD	1	EA
GRANITE/MARBLE LANDING AND DRIVERS FOOT AREA	1	EA
SHOE STORAGE (OPEN) AT FRONT STEP OF ENTRANCE	1	EA
CARPETED AIR SLIDE OVER STEPWELL	1	EA
MAP LIGHTS FOR DRIVER AND PASSENGER	1	EA
SALON		
42 INCH PLASMA TV FIXED IN OVERHEAD (HELM); ROOF ANTENNA / CABLE SELECTOR SWITCH	1	EA
LAPTOP COMPUTER VGA CABLE (DISPLAYS COMPUTER ON PLASMA TV)	1	EA
BOSE LIFESTYLE SYSTEM WITH SURROUND SOUND IN SALON (5 SPEAKERS AND POWERED SUB WOOFER, DVD/CD PLAYER AND AM/FM RADIO)	1	EA
	OUTSIDE TEMPERATURE READ OUT CLOSED CIRCUIT REARVIEW CAMERA SYSTEM WITH 10.4" LCD COLOR MONITOR (CAMERA IS CONTROLLED FROM DASH, 180 DEGREE OF MOVEMENT) RADAR/LASER DETECTOR (FRONT LOOKING) PREVOST MESSAGE CENTER DISPLAY WITH DDEC V INTERFACE VANTARE AUTO-LEVELING WITH PREVOST LEVEL-LO LEVELING SYSTEM ENGINE BATTERY DISCONNECT SWITCH AT DASH AND REAR BATTERY COMPARTMENT GENERATOR START/STOP CONTROLS ANTENNA & SHORE CORD WARNING LIGHT SHADE MASTER CONTROL SWITCH BAY DOOR LOCK/UNLOCK AT STEPS AND DASH MAP STORAGE & DRINK HOLDER NEXT TO PASSENGER SEAT CUSTOM BURL WOOD DASH PADDED,COLOR COORDINATED DASH WITH BURLWOOD TRIM COLOR COORDINATED,CUSTOM DESIGNED ENTRY DOOR GRANITE/MARBLE FLOOR ENTRY STEPS WITH BRASS OR ALUMINUM NON SKID INLAY TREAD GRANITE/MARBLE LANDING AND DRIVERS FOOT AREA SHOE STORAGE (OPEN) AT FRONT STEP OF ENTRANCE CARPETED AIR SLIDE OVER STEPWELL MAP LIGHTS FOR DRIVER AND PASSENGER SALON 42 INCH PLASMA TV FIXED IN OVERHEAD (HELM); ROOF ANTENNA / CABLE SELECTOR SWITCH LAPTOP COMPUTER VGA CABLE (DISPLAYS COMPUTER ON PLASMA TV) BOSE LIFESTYLE SYSTEM WITH SURROUND SOUND IN SALON (5 SPEAKERS AND POWERED SUB WOOFER,	OUTSIDE TEMPERATURE READ OUT1CLOSED CIRCUIT REARVIEW CAMERA SYSTEM WITH 10.4"1LCD COLOR MONITOR (CAMERA IS CONTROLLED FROMDASH, 180 DEGREE OF MOVEMENT)RADAR/LASER DETECTOR (FRONT LOOKING)1PREVOST MESSAGE CENTER DISPLAY WITH DDEC V1INTERFACEVANTARE AUTO-LEVELING WITH PREVOST LEVEL-LO1LEVELING SYSTEM1ENGINE BATTERY DISCONNECT SWITCH AT DASH AND1REAR BATTERY COMPARTMENT1GENERATOR START/STOP CONTROLS1ANTENNA & SHORE CORD WARNING LIGHT1SHADE MASTER CONTROL SWITCH1BAY DOOR LOCK/UNLOCK AT STEPS AND DASH1MAP STORAGE & DRINK HOLDER NEXT TO PASSENGER1SEATCUSTOM BURL WOOD DASH1COLOR COORDINATED, CUSTOM DESIGNED ENTRY DOOR1GRANITE/MARBLE FLOOR ENTRY STEPS WITH BRASS OR1ALUMINUM NON SKID INLAY TREAD1GRANITE/MARBLE LANDING AND DRIVERS FOOT AREA1SHOE STORAGE (OPEN) AT FRONT STEP OF ENTRANCE1CARPETED AIR SLIDE OVER STEPWELL1MAP LIGHTS FOR DRIVER AND PASSENGER142 INCH PLASMA TV FIXED IN OVERHEAD (HELM); ROOF1ANTENNA / CABLE SELECTOR SWITCH1LAPTOP COMPUTER VGA CABLE (DISPLAYS COMPUTER1ON PLASMA TV)SYSTEM WITH SURROUND SOUND IN1SALON (5 SPEAKERS AND POWERED SUB WOOFER,1



HX140	TWO MOTORIZED SLEEPER SOFAS OR ONE MOTORIZED SOFA AND TWO RECLINER CHAIRS WITH OCCASSIONAL TABLE	1 EA
H141	ONE END TABLE WITH FLUSH MOUNTED DRAWERS	1 EA
HX142	CARPET WITH DESIGNER INLAY	1 EA
HX143	SNAP-IN CLEAR CARPET PROTECTOR	1 EA
HX144	COORDINATING VALANCES AT CEILING LINE	1 EA
HX146	CORIAN WINDOW SILLS AND TABLE TOPS	1 EA
HX147	MOTORIZED SHADES (DAY OR NIGHT TINT)	1 EA
HX148	VISTA LIGHTS ON WINDOW SIDES (ACCENT LIGHTS)	1 EA
HX149	DESIGNER WALL COVERING & WINDOW TREATMENT	1 EA
H150	RECESSED MIRROR CEILING WITH FIBER OPTIC ACCENT LIGHTING	1 EA
HX151	HALOGEN OVERHEAD FLUSH MOUNTED LIGHTS WITH 3-STEP DIMMER	1 EA
HDVD	DVD PLAYER	1 EA
	GALLEY/DINETTE	
HX90217	"L" SHAPED DINNETE , WITH ELECTRIC EXTENDING TABLE BASE AND ELECTRIC EXTENDING AFT CUSHION (SEAT)	1 EA
H152	CABINETS COVERED WITH ACRYLIC LAMINATE FINISH	1 EA
HX153	AUTOMATIC INTERIOR CABINET LIGHTS AND WORK LIGHTS UNDER UPPER CABINETS	1 EA
HX154	FLUSH EUROPEAN STYLE CABINETS WITH PUSH BUTTON LATCHES	1 EA
HX155	CORIAN COUNTER TOPS WITH CUSTOM EDGE TREATMENT	1 EA
HX156	DOUBLE BOWL CORIAN MOLDED SINK WITH SPLIT CORIAN COVER	1 EA
HX157	SHADES (TO MATCH SALON) MOTORIZED	1 EA
HX158	VISTA LIGHTS ON WINDOW SIDES (ACCENT LIGHTS)	1 EA
HX159	MIRROR BACKSPLASH ON GALLEY WALL	1 EA
H160	MIRRORED/RECESSED CEILING WITH FIBER OPTIC ACCENT LIGHTING	1 EA
HX161	GLASS DISPLAY CABINET WITH FEATHERLITE GLASS SET (6 TUMBLERS AND 6 WINE GOBLETS) - FLOOR PLAN DEPENDENT	1 EA
HX162	WINE BOTTLE DISPLAY CABINET - FLOOR PLAN DEPENDENT	1 EA
HX164	GRANITE/MARBLE FLOOR IN GALLEY	1 EA
HX165	BUILT-IN TRASH SLIDE OUT WITH TRASH DROP IN CORIAN TOP (FLOOR PLAN DEPENDENT)	1 EA
HX166	ROPE LIGHTING AROUND TOP AND BOTTOM OF CABINETS AND UNDER COUNTERTOP EDGE	1 EA
HX167	36" REFRIGERATOR/FREEZER WITH ICE MAKER AND COLD WATER; PANEL INSERTS TO MATCH CABINETRY	1 EA



H168	MICROWAVE/CONVECTION OVEN	1	EA
HX169	TWO BURNER ELECTRIC COOKTOP (110 VOLT) WITH CORIAN COVER	1	EA
HX170	COFFEE MAKER (PLUG-IN/PORTABLE) AND HAND HELD VACUUM (STORED UNDER KITCHEN SINK)	1	EA
HX171	SINGLE HANDLE FAUCET WITH BUILT IN SPRAYER	1	EA
HX173	INSTA HOT DISPENSER (HOT AND COLD)	1	EA
HX177	HALOGEN RECESSED OVERHEAD LIGHTS WITH 3 STEP DIMMER	1	EA
	BATH/PASSAGEWAY		
HX181	SINGLE LEVER FAUCET WITH POP-UP DRAIN STOP	1	EA
HX197	WALL COVERING: LAMINATE,MIRROR-PLEX OR WALLPAPER	1	EA
HX90259	GLASS DIVIDER WALL W/PRIVACY SHADE (ETCHING AND FIBER OPTICS ARE ADDITIONAL)	1	EA
HX90305	ROPE LIGHT UNDER MAIN VANITY MEDICINE CABINET ON SEPARATE SWITCH (USED AS NIGHT LIGHT)	1	EA
HX178	AIR OPERATED PRIVACY DOORS, STATEROOM AND BATH	1	EA
H179	VANITY CABINET WITH FLUSH DOORS AND DRAWERS	1	EA
H180	GRANITE OR MARBLE FLOOR IN BATH/PASSAGEWAY	1	EA
HX180	CORIAN VANITY CABINET TOP, WITH MOLDED CORIAN SINK	1	EA
H182	MIRRORED RECESSED CEILING WITH FIBER OPTIC ACCENT LIGHTING	1	EA
HX183	VANITY LIGHT	1	EA
HX184	WATER-PROOF SHOWER LIGHT	1	EA
HX185	AUTOMATIC CLOSET LIGHTS	1	EA
HX186	CARPET-LINED CLOSETS WITH CEDAR CEILING	1	EA
HX187	RECESSED HALOGEN OVERHEAD LIGHTS WITH 3 STEP DIMMER	1	EA
HX188	CORIAN SHOWER WALLS, PAN AND CADDY	1	EA
HX189	ENCLOSED SHOWER	1	EA
HX190	ADJUSTABLE SHOWER HEAD WITH CONSTANT TEMPERATURE CONTROL VALVE (MANUAL)	1	EA
HX191	ELONGATED CERAMIC TOILET (SUPER FLUSH)	1	EA
HX192	STACKED WASHER/DRYER	1	EA
HX193	REAL GLASS MIRROR ON POCKET DOORS	1	EA
HX194	BUILT IN MEDICINE CABINET WITH REAL MIRROR DOORS AND 110-VOLT OUTLET INSIDE	1	EA
HX195	TOWEL BARS, TOWEL RINGS	1	EA
HX196	TOILET PAPER HOLDER	1	EA
HX198	THERMOSTATICALLY CONTROLLED VENT/EXHAUST FAN WITH RAIN SENSOR IN SHOWER AND OVER TOILET	1	EA



STATEROOM

	STATEROOM	
HX90044	VIDEO INTERCOM MONITOR	1 EA
HX90056	42" PLASMA TV, FIXED	1 EA
HX90208	ALARM CLOCK (SIX BUTTON)	1 EA
HX90239	CUSTOM HEADBOARD	1 EA
HX200	FLUSH WOOD DRAWERS WITH PUSH LOCK LATCHES	1 EA
H213	KING BED WITH DRAWER STORAGE BELOW (TAPERED MATTRESS)	1 EA
HX201	CLOSET DOORS COVERED WITH REAL MIRROR OR ACRYLIC LAMINATE	1 EA
HX202	CARPET LINED CLOSETS WITH CEDAR CEILINGS	1 EA
HX203	AUTOMATIC CLOSET LIGHTS	1 EA
H204	MIRRORED RECESSED CEILING WITH FIBER OPTIC ACCENT LIGHTING	1 EA
HX205	COORDINATING VALANCE AT CEILING LINE	1 EA
HX207	ROPE LIGHT UNDER COUNTERTOP EDGES AND ON TOEKICKS	1 EA
HX208	MOTORIZED SHADES (DAY OR NIGHT TINT)	1 EA
HX209	VISTA LIGHTS ON WINDOW SIDES (ACCENT LIGHTS)	1 EA
HX210	DESIGNER WALL COVERING & WINDOW TREATMENT	1 EA
HX211	CORIAN WINDOW SILLS	1 EA
HX212	CARPET FLOOR (NO INLAY DESIGN)	1 EA
HX214	TWO ACRYLIC LAMINATE NIGHT STANDS WITH DRAWERS AND CORIAN TOPS	1 EA
HX215	CUSTOM BEDSPREAD WITH COORDINATED PILLOWS & SHAMS	1 EA
HX216	TWO OVERHEAD ADJUSTABLE READING LIGHTS ABOVE BED	1 EA
HX217	ACRYLIC LAMINATE CABINET ABOVE BED	1 EA
HX218	KEY LOCK SAFE	1 EA
HX219	SMOKE AND CO DETECTOR	1 EA
HX220	GENERATOR START/STOP CONTROL SWITCH	1 EA
HX221	SWITCH PANELS ON BOTH SIDES OF BED FOR: AQUA-HOT, LIGHT MASTER, SHADE MASTER, STRIP/ROPE LIGHTS, ACCENT LIGHTS AND EXTERIOR LIGHTS	1 EA
HX226	TWO SATELLITE RECEIVERS	1 EA
	INTERIOR DESIGN AND DECOR	
HX90191	ACCESSORIES PACKAGE. THIS OPTION IS DECOR ITEMS FROM INTERIOR DESIGN DEPARTMENT- INCLUDES TOWELS, PILLOWS, FLORALS, AND BASIC ACCESSORIES ONLY.	1 EA
HX90229	BRASS OR ALUMINUM GROUT INLAY FOR FLOOR TILES	1 EA
HX90232	FLOOR TILE LAID ON 45-DEGREE ANGLE	1 EA
HX90258	ACRYLIC LAMINATE (ALL INTERIOR CABINETS)	1 EA
	Page: 9	

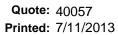


Quote: 40057 Printed: 7/11/2013

HX90292	FIBER OPTIC LIGHTING, CEILINGS. THIS IS A SINGLE ROW OF TWISTED FIBER OPTIC LIGHTS AROUND THE RADIUS OF THE INNER DROP DOWN.	1	EA
HXID90242A	DINETTE LEATHER SEAT CUSHIONS AND FABRIC BACK CUSHIONS	1	EA
HXID90243A	SOFA WITH LEATHER SEAT CUSHIONS AND FABRIC BACK CUSHION	1	EA
X90039	CAMERA SYSTEM, SIDE VIEW. TWO SMALL TORPEDO CAMERAS MOUNTED ON EACH SIDE OF COACH FOR SIDE VIEWING. CAMERAS ACTIVATED BY TURN SIGNAL. OPTION ALLOWS TWO ADDITIONAL TRAILER CAMERA CONNECTIONS AND GPS OR THREE TRAILER CAMERAS AND NO GPS ON 10.4 MONITOR.	1	ST A
X90040	COMPUTER SYSTEM. COMPUTER SYSTEM WITH WIRELESS KEYBOARD, PRINTER, PHONE MODEM. COMPUTER DISPLAYED ON BOTH 42 INCH PLASMAS. INCLUDES CABINETRY. (INCLUDED IN INET-VU SATELLITE INTERNET SYSTEM) (DOES NOT INCLUDE MONITOR)	1	EA A
X90072A	INET-VU SATELLITE SYSTEM PRE WIRE. INSTALLS CRITICAL CABLES FOR FUTURE INSTALLATION OF SATELLITE DISH HARDWARE. (NO COST ITEM)	1	EA A
X90073	NAVIGATION SYSTEM, GPS - EXTRA SCREEN. THIS IS FOR THE PASSENGER AND IS USUALLY MOUNTED ABOVE ENTRANCE DOOR. SCREEN STOWS FLUSH IN WINDOW TREATMENT	1	EA A
X5500038	ENTERTAINMENT CENTER IN BAY, 30 INCH LCD ON ARTICULATIONG MOUNT, WITH 100 LB NORCOLD REFRIGERATOR/FREEZER, AM/FM/CD PLAYER ALL IN CABINET. FITS IN BAYS ONE TWO AND FOUR (NON BUS AC).	1	EA A
X90095	TRAILER PACKAGE. INCLUDES MAX HOOK UP OF 3 TRAILER CAMERAS W/12 PIN PLUG AND DC CABLES, 2 5/16 IN BALL. TRAILER MUST BE AVAILABLE FOR HOOK UP TO VERIFY CONNECTIONS AND RIDE HEIGHT WITH COACH. (TWO WEEKS PRIOR TO DELIVERY DATE).	1	EA A
X90098	PROXIMITY DETECTOR, BACK UP. DISTANCE INDICATOR WITH VISUAL AND AUDIBLE DISPLAY. INDICATES DISTANCE TO AN OBSTACLE WHEN BACKING UP.	1	EA A
X90107	TRAILER PENTAL HOOK. THIS OPTION IS FOR TOWING LARGE TRAILERS. SYSTEM USES A RING ON TRAILER AND RING ON COACH TO CONNECT THE TWO. THIS CONNECTION IS USED IN MILITARY AND HEAVY EQUIPMENT APPLICATIONS. TRAILER MUST BE AVAILABLE FOR PROPER FITTING.	1	EA A
X90112	LADDER, FOLDING. (ORANGE). SMALL A FRAME LADDER	1	EA A
X90114	LIGHTS, ADDITIONAL CURB LIGHT, H-3 ONLY, CAN BE INSTALLED ON BAY DOORS 2 AND 4 PASSENGER SIDE AND BAY DOORS 2 AND 4 DRIVER SIDE (CANNOT BE INSTALLED ON BAY DOOR THREE DRIVER SIDE. MUST STATE LOCATIONS	1	EA A

LIGHTS, REAR WORK, H-3 AND XLII. MANUAL SWITCH

INSTALLED TO CONTROL REVERSE LIGHTS AND TWO



1 EA A

PEATHERLITE	EATHERLITE
ANTARE	Constants

X90120

X90124

X90132

X90141

X90148

X90150

X90158B

X90158C

X90079

X90197

X90197B

X90197C

X90198 X90204A

X90205

X90206A

X90237

X90249

XID56721

XID90197A

XID90209B

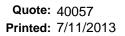
XID90211S

XID90211B

REQUEST

ADDED IN DESIGN

ADDITIONAL LED LIGHT PODS INSTALLED BY TRAILER HITCH			
MIRRORS, CHROME HEATED 12V/3 WAY, FOR H-3 ONLY		1	EA A
SEWER HOSE HOLDER, ADDITIONAL.		1	EA A
STAINLESS STEEL DOCKING LIGHT BEZELS (FRAMES) -SET OF 4		1	EA A
STAINLESS STEEL MUDFLAP TRIM (WEIGHTS). THIS OPTION FOR XLII'S ONLY. THIS IS THE FRONT AND TAG AXLE MUDFLAPS.		1	EA A
STAINLESS STEEL PREVOST LETTERS, REAR ENGINE DOOR - (H-3 ONLY)		1	EA A
TRAILER PLUG, 50 AMP, LOCATED IN ENGINE COMPARTMENT, CONNECTED TO COACH GENERATOR		1	EA A
AWNING, SLIDE OUT WINDOWS, S3 ONLY, ELECTRIC GIRARD WINDOW AWNINGS FOR TRIPLE SLIDE, ON SALON, AND BOTH STATEROOM SLIDE OUTS. CONTROLLERS IN RESPECTIVE SIDE OF BAY FIVE.		1	EA A
STEERING WHEEL, WOOD AND LEATHER, THIS WILL ONLY MATCH CARPATHIAN OR CAMPHOR BURL DASHBOARDS. BLACK LEATHER		1	EA A
BURL WOOD TABLE TOPS, SALON		1	EA A
BURL NIGHTSTAND TOPS		1	EA A
BURL DRIVER CONSOLE TOP		1	EA A
BURL WOOD WINDOW SILLS.		1	EA A
CEDAR CLOSETS, CEDAR ON SIDES, REAR AND CEILINGS.		1	EA A
CEILING FAN IN STATEROOM		1	EA A
CHAIR, REPLACE SOFA WITH ONE (LOUNGE) CHAIR AND OCCASSIONAL TABLE DESK (PASSENGER SIDE)		1	EA A
Computer table like 4849.			
GRANITE OR MARBLE SHOWER WALLS & FLOOR CORIAN FRAME IPO ROLLING GLASS DOORS		1	EA A
SEAT, BUDDY 33"		1	EA A
CUSTOM SEAT INSERTS, DRIVER AND PASSENGER SEATS. QUOTED UPON REQUEST	*	2	EA A
BURL WOOD TOPS, STATEROOM		1	EA A
ADDED IN DESIGN			
CUSTOM SHOWER WALL, TILE INSERTS (QUOTED UPON	*	1	EA A



CANTARE CURUNY COASUS

XID90211A	CUSTOM FAUCET, MAIN VANITY SINK- (QUOTED UPON REQUEST)	*	1	EA A
	ADDED IN DESIGN			
XID90212A	CUSTOM BACKSPLASH, MAIN REAR VANITY- (CELEBRATION,TIMACUAN AND DESTIN FLOOR PLAN) (QUOTED UPON REQUEST)	*	1	EA A
	ADDED IN DESIGN			
XID90214	CUSTOM TOILET PAPER HOLDER - (QUOTED UPON REQUEST)	*	1	EA A
	ADDED IN DESIGN			
XID90215	CUSTOM TOWEL BAR - (QUOTED UPON REQUEST) ADDED IN DESIGN	*	2	EA A
XID90216	CUSTOM TOWEL RING - (QUOTED UPON REQUEST) ADDED IN DESIGN	*	2	EA A
XID90223B	CUSTOM ETCHED GLASS, GALLEY SPLASH GUARD- (QUOTED UPON REQUEST)	*	1	EA A
	ESTIMATED PRICE ONLY			
XID90233A	CUSTOM ETCHED GLASS, DIVIDER WALL- (QUOTED UPON REQUEST)	*	1	EA A
	ESTIMATED PRICE ONLY			
XID90235	GRANITE OR MARBLE TOPS, QUOTED UPON REQUEST. (SLIDE OUT COACHES REQUIRE COMPOSITE TILE)	*	1	EA A
	KITCHEN COUNTER, DINETTE VANITY X 2. PRICE IS AN ESTIMATE ONLY			
X90138RM	ROOF MOUNT SPOTLIGHT, CONTROLLED FROM DRIVER SEAT AREA.		1	EA A
X90291	FIBER OPTIC LIGHTING, GALLEY SPLASH GUARD. THIS OPTION LIGHTS UP AN ETCHED GLASS PARTITION MOUNTED ON THE GALLEY COUNTER TOP.		1	EA A
X90299	FIBER OPTIC LIGHTING, SHOWER DIVIDER WALL. THIS OPTION LIGHTS UP THE ETCHED GLASS IN DIVIDER WALL.		1	EA A
XID90290	CHANDELIER, QUOTED UPON REQUEST	*	1	EA A
XID90304	CUSTOM VANITY LIGHT, MAIN VAINITY IN HALLWAY/CENTER BATH / REAR BATH VANITY (QUOTED UPON REQUEST)	*	1	EA A
XID90304A	CUSTOM VANITY LIGHT, PRIVATE TOILET ROOM- (QUOTED UPON REQUEST)	*	1	EA A
XID90307B	CUSTOM SCONCE LIGHT, STATROOM WINDOW TREATMENTS (QUOTED UPON REQUEST)	*	2	EA A
CUSTOM01	CHROME WIPERS	*	1	EA A
CUSTOM02	INSTALL TRAGER GRILL AS IN 0011	*	1	EA A
CUSTOM03	4 ROOF AIR IPO CRUISE AIR.		1	EA A
	N/C TRADE OUT ITEMS.			



CUSTOM04	TWO TOP MOUNTED AWNINGS PASSENGER SIDE OF COACH	*	2	EA A
	IPO STANDARD GIRRARD AWNINGS. HIDES ROOF MOUNTED AIR CONDITIONERS. UPCHARGE FROM GIRARD			
CUSTOM05	TWO NON FUNCTIONAL TOP MOUNTED AWNING SHELLS DRIVERS SIDE.	*	1	EA A
	SHELLS TO MATCH PASSENGER SIDE. NON FUNCTIONIAL.			
CUSTOM06	PAINT UPCHARGE FROM STANDARD. T.B.D.	*	1	EA A
CUSTOM07	VANITY SINK IN REAR CLOSET LIKE 0046		1	EA A
CUSTOM08	MOVE STACK WASHER DRYER TO HALL NEXT TO SHOWER IN LOCATION WHERE THE SECOND VANITY WOULD NORMALLY BE.		1	EA A
CUSTOM09	CORIAN SHOWER ENCLOSIER IPO GLASS LIKE 0046		1	EA A
CUSTOM10	MOVE MDP AND ELECTRONICS TO CABINET NEXT TO STACK WASHER DRYER AMX, SAT RECIEVERS, VCR. WILL MAKE PANTRY		1	EA A
	SMALLER IN ORDER TO GET MORE CLOSET SPACE IN BACK.			
CUSTOM11	WIRE FOR LIGHTED HANDRAILS.		1	EA A
	WILL INSTALL CUSTOMERS CURRENT LIGHTED HANDRAILS IN NEW COACH. INSTALL NO LIGHTED HANDRAILS IN TRADE IN.			
CUSTOM12	CUSTOM BED THROW	*	1	EA A
	ADDED IN DESIGN			
CUSTOM13	PAINT UPCHARGE	*	1	EA A



		Items Sub Total	1,864,302.00
Accepted thisDay of,			
Above prices subject to change without notice.		Quote Total	1,864,302.00
Quoted with Software Version: 1.0.34	Price Book Date: 1/28/2005		
Interior Decor specifications are to be sele includes premium leathers, fabrics, carpet This quote is intended to provide detailed Featherlite and acknowledgement by the p unless and until this Quote is attached to a	s, floorings and wall coverin information on coach speci rospective customer does i	ngs. fications and pricing. Submission not create an agreement legally l	on of this Quote by
Statement of Natural Products - Marble, gra and markings will be present in each small the colors, markings, and textures usually	sample. Therefore, the same	nples provided serve only to inc	